



Contents

Data Pre	paration	3
1.1	Deploying a Data Preparation Model to Data Pipeline	3
1.2	Using the Deployed Data Preparation Model in Data Pipeline	3

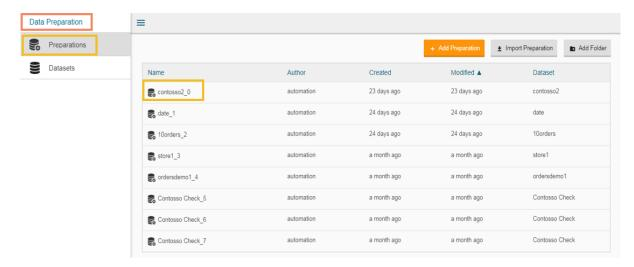


Data Preparation

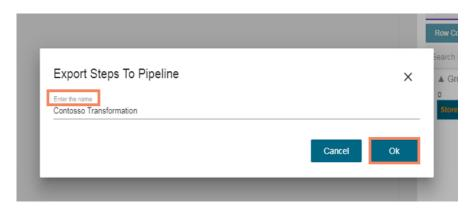
Data Preparation is a BDB plugin that is used for cleansing data to prepare it for further analysis. The users can integrate the Data Preparation scripts with Data Pipeline to facilitate the data streaming.

1.1 Deploying a Data Preparation Model to Data Pipeline

- 1. Navigate to the Data Preparation landing page.
- 2. A list of all the preparation scripts appears under the 'Preparations' option
- 3. Select a Preparation Model from the list



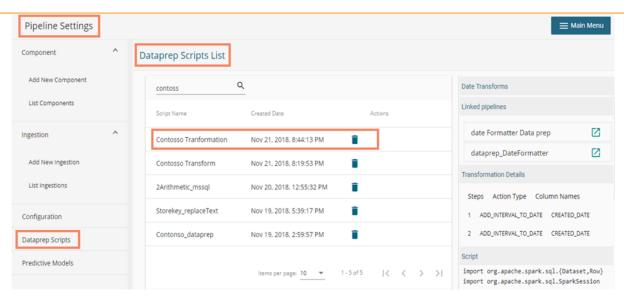
- 4. A new window 'Export Steps to Pipeline' appears
 - a. Enter a specific title for the Data Preparation model
 - b. Click the 'Ok' option to deploy the model to the Data Pipeline.



1.2 Using the Deployed Data Preparation Model in Data Pipeline

- 1. Navigate to the Pipeline Settings page
- 2. Select the Dataprep Scripts from the left panel
- 3. The 'Dataprep Scripts List' appears with the deployed Data Preparation script.





4. The users can access the deployed Data Preparation script from the 'Script Name' drop-down menu that appears inside the Dataprep Script Runner component of the Data Pipeline.

